

Genetically engineered models (GEMS)



# Tyrosine Hydroxylase TH-Cre knockin rat

Model	Tyrosine Hydroxylase TH-Cre knockin rat
Strain	HsdSage:SD-TH <sup>tm1(IRES-Cre)Sage</sup>
Location	U.S.
Availability	Live colony

#### Characteristics/husbandry

- + Specific expression of floxed constructs in dopaminergic neurons
- + No observed ectopic expression of cre
- + Targeted insertion eliminates possible gene disruption that may occur in random insertion technologies such as BAC
- + Background strain: Sprague Dawley

### Zygosity genotype

+ Homozygous

#### Research use

- + Optogenetics
- + DREADD
- + Expression/knockout of floxed genes

#### Origin

The Tyrosine Hydroxylase TH-Cre KI rat model was originally created at SAGE Labs, Inc. in St. Louis, MO and distributed out of the Boyertown, PA facility. The line continues to be maintained through the original SAGE Labs animal inventory acquired by Envigo.

#### Description

This model expresses cre-recombinase under the control of the endogenous tyrosine hydroxylase promoter enabling specific expression in dopaminergic neurons. This model possesses a targeted insertion of (IRES)-cre immediately after the translational stop in the open reading frame of Th. The TH-Cre rat is useful for applications requiring tissue specific expression, including optogenetics and breeding with transgenic floxed lines.

We have observed germline excision of floxed alleles in the offspring of female rats with both a floxed allele and at least one Cre allele. We recommend breedings between female rats with homozygous floxed alleles and male rats with both Cre and floxed alleles to obtain offspring that are Th-Cre postive and homozygous for a floxed locus.

#### Citations

23749298 Brown, Andrew J; Fisher, Daniel A; Kouranova, Evguenia; McCoy, Aaron; Forbes, Kevin; Wu, Yumei; Henry, Rachel; Ji, Diana; Chambers, Andre; Warren, Joe; Shu, Weiguo; Weinstein, Edward J; Cui, Xiaoxia; Whole-rat conditional gene knockout via genome editing. Nature methods Vol.10, 2013

31266535 Ghosh, Abhinaba; Torraville, Sarah E; Mukherjee, Bandhan; Walling, Susan G; Martin, Gerard M; Harley, Carolyn W; Yuan, Qi; An experimental model of Braaks pretangle proposal for the origin of Alzheimers disease: the role of locus coeruleus in early symptom development. Alzheimer's research & therapy Vol.11, 2019

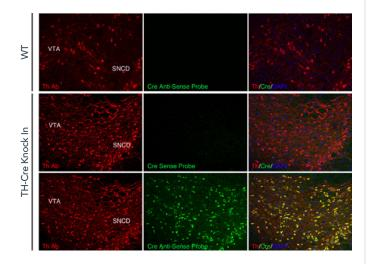
29656870 Gibson, Gabrielle D; Prasad, Asheeta A; Jean-Richard-Dit-Bressel, Philip; Yau, Joanna O Y; Millan, E Zayra; Liu, Yu; Campbell, Erin J; Lim, Jun; Marchant, Nathan J; Power, John M; Killcross, Simon; Lawrence, Andrew J; McNally, Gavan P; Distinct Accumbens Shell Output Pathways Promote versus Prevent Relapse to Alcohol Seeking. Neuron Vol.98, 2018

30687027 Quinlan, Meghan A L; Strong, Vanessa M; Skinner, Darlene M; Martin, Gerard M; Harley, Carolyn W; Walling, Susan G; Locus Coeruleus Optogenetic Light Activation Induces Long-Term Potentiation of Perforant Path Population Spike Amplitude in Rat Dentate Gyrus. Frontiers in systems neuroscience Vol.12, 2018

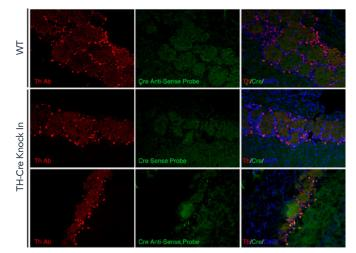
28239660 Song, Gang; Poon, Chi-Sang;  $\alpha$ 2-Adrenergic blockade rescues hypoglossal motor defense against obstructive sleep apnea. JCl insight Vol.2, 2017

## ++++

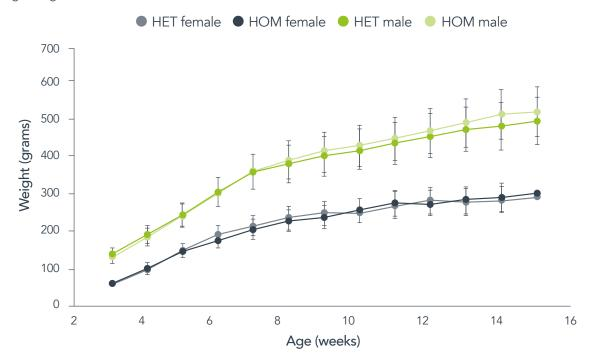
**Figure 1:** Cre-recombinase is expressed in TH neurons of TH-Cre rats. TH expression (red) by immunohistochemistry in neurons of the ventral tegmental area (VTA) and substantia nigra (SNCD) is shown in the left panels. In situ hybridization using sense and antisense probes to Cre was also performed (green, center panels). The third panel shows colocalization of TH and Cre in TH-Cre rats but not wild type (WT). DAPI stain in blue.



### **Figure 2:** Colocalization of TH and Cre in olfactory bulb.Cre recombinase driven by endogenous TH promoter.



#### Figure 3: Age/Weight/Curve chart



#### Contact us

North America 800.793.7287 gemsorders@envigo.com Envigo, 8520 Allison Pointe Blvd., Suite 400, Indianapolis, IN 46250, United States